

Published on Web 04/18/2003

Cationic Organoscandium β -Diketiminato Chemistry: Arene Exchange Kinetics in Solvent Separated Ion Pairs

Paul G. Hayes, Warren E. Piers,* and Masood Parvez

Department of Chemistry, University of Calgary, 2500 University Drive NW, Calgary, Alberta, T2N 1N4, Canada

Received February 14, 2003; E-mail: wpiers@ucalgary.ca

It is well established that early transition metal organometallic ion pairs with weakly coordinating anions are the active species in olefin polymerization processes.¹ Increasingly, it is becoming apparent that subtle interplay between cation/anion interactions and solvent effects has a significant impact on ion pair dynamics, which in turn profoundly influence the activity and selectivity of a given catalyst system.² While these effects have been studied experimentally and computationally in some detail for metallocene³ and constrained geometry catalysts families,⁴ some controversy remains concerning the relative importance of contact ion pairs (CIP) versus solvent separated ion pairs (SSIP) in the initiation and propagation steps of a polymerization reaction.⁵ Of the two classes of ion pair, the CIPs are the more well understood from a structural and dynamic perspective. SSIPs formed in relevant nonpolar solvents are more ephemeral species, with few experimentally wellcharacterized examples in the literature.⁶

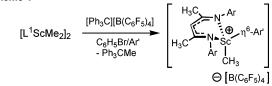
Recently, we reported a family of base-free dialkyl organoscandium complexes supported by bulky β -diketiminato ligands incorporating 2,6-diisopropylphenyl groups on nitrogen, and either Me (L¹) or 'Bu (L²) substituents in the 2,4 positions of the ligand backbone.⁷ Activation of the monomeric 'Bu-substituted dimethyl compound L²ScMe₂ with B(C₆F₅)₃ gave a well-defined CIP which was highly active for ethylene polymerization.⁸ Here we describe the activation chemistry of the less sterically encumbered scandium dimethyl derivative supported by L¹, which gives rise to stable SSIPs in arene solvents, providing the opportunity to probe solvent exchange processes in these rare species.

Previously, the compounds L^1ScCl_2 and L^1ScMe_2 were only available as THF adducts,⁷ but we have subsequently discovered that prolonged exposure of L^1ScCl_2 •THF to 10^{-4} Torr at 130 °C removes the base completely. Alkylation of the resulting oligomeric $[L^1ScCl_2]_n$ with MeLi in toluene cleanly affords the base-free dimethyl derivative $[L^1ScMe_2]_2$ in 90% yield. The dimethyl compound is dimeric in the solid state, but, in solution, the terminal and bridging methyl groups are not distinguishable by NMR spectroscopy, suggesting a rapid dimer/monomer equilibrium or an intramolecular exchange process. In any event, reaction of $[L^1ScMe_2]_2$ with common activators yields products consistent with reaction through a monomeric organoscandium compound.

For example, reaction with 1 equiv of $B(C_6F_5)_3^9$ at 240 K showed the formation of the expected CIP [L¹ScMe]⁺[MeB(C₆F₅)₃]⁻. Upon warming to 270 K, however, rapid C₆F₅ transfer from the borate counterion to the metal center, along with production of MeB-(C₆F₅)₂, was observed.¹⁰ Addition of a second equivalent of borane results in abstraction of the remaining methyl group and formation of the CIP [L¹Sc–C₆F₅][MeB(C₆F₅)₃]. Evidently, the lower steric impact of L¹ versus L² reduces the barrier for C₆F₅ back-transfer because we do not observe this in the [L²ScMe][MeB(C₆F₅)₃] CIP.⁸

By contrast, activation of $[L^1ScMe_2]_2$ in d_5 -bromobenzene with 1 equiv of the trityl borate activator, $[CPh_3][B(C_6F_5)_4]$,¹¹ cleanly produces an ion pair (1a) which shows no evidence for C_6F_5 transfer

Scheme 1



 $Ar' = C_6H_5Br$, **1a**; C_6H_6 , **1b**; C_7H_8 , **1c**; C_9H_{12} , **1d**

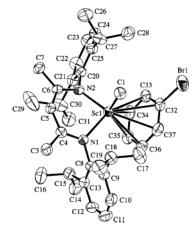


Figure 1. Molecular structure of **1a** (counterion omitted for clarity). Selected bond distances (Å) and angles (deg): Sc(1)-N(1), 2.100(4); Sc(1)-N(2), 2.105(4); Sc(1)-C(1), 2.162(5); Sc(1)-(C32), 2.842(4); Sc(1)-C(33), 2.767(4); Sc(1)-C(34), 2.682(4); Sc(1)-C(35), 2.640(4); Sc(1)-C(36), 2.715(4); Sc(1)-C(37), 2.802(5); N(1)-Sc(1)-N(2), 90.79(14); N(1)-Sc(1)-C(1), 105.22(16); N(2)-Sc(1)-C(1), 105.23(16).

even at elevated temperatures (Scheme 1). X-ray crystallography reveals that in **1a** the bromobenzene solvent, surprisingly, coordinates the cationic Sc center in an η^6 bonding mode (Figure 1). Usually, haloarenes coordinate in an η^1 fashion via the halogen to d^0 metals;¹² the preference for η^6 hapticity here demonstrates the high electrophilicity and steric openness of these cations. Although the aromatic fragment is η^6 bound, steric interactions invoke significant ring tilting (Sc-C_{arene} = 2.640(4)-2.842(4) Å).¹³ There are no close contacts (\leq 4.9 Å) between the borate anion and the metal center.

The ¹H NMR spectra for SSIP **1a** at various temperatures exhibit a pattern consistent with rapid exchange between free and bound arene. Indeed, upon addition of more basic arenes to **1a**, the bromobenzene is displaced to give new SSIPs **1b**–**d** (Scheme 1).¹⁴ X-ray crystallography shows that the toluene adduct **1c** is essentially isostructural with **1a**,¹⁵ but the increased basicity of toluene¹⁶ leads to C_s symmetry in the ¹H NMR spectrum at ambient temperatures. Upfield shifted resonances for the η^6 toluene are observed at 6.81, 6.66, 6.39, and 1.85 ppm in C₆D₅Br. Addition of excess d_8 -toluene to this sample of **1c** results in the disappearance of the signals for coordinated toluene over the course of 5 min, indicating exchange with free toluene. Competition experiments show that the order of

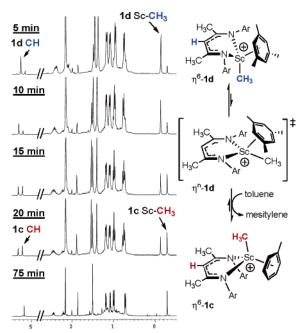


Figure 2. Representative series of ¹H NMR spectra (300 MHz, 270 K, C₆D₅Br) for the arene exchange of 1d to 1c (left). Proposed mechanism of exchange (right).

arene coordination is $C_6H_5Br \ll C_6H_6$ (1b) $\leq C_9H_{12}$ (1d) $\leq C_7H_8$, showing that steric factors come into play on incorporation of more than one methyl group in the arene.

At low temperatures, it is possible to quantitatively monitor the displacement of mesitylene from 1d by toluene to give 1c under pseudo-first-order conditions by ¹H NMR spectroscopy (Figure 2). The reaction was followed at various temperatures, and an Eyring plot allowed for extraction of the activation parameters ($\Delta H^{\dagger} =$ 21.4(6) kcal mol⁻¹ and $\Delta S^{\ddagger} = 6(1)$ cal mol⁻¹ K⁻¹) which are quite close to those found for ion pair reorganization processes in metallocenium and constrained geometry cations partnered with the $[B(C_6F_5)_4]^-$ anion.¹⁷ Assessment of the rate using varying amounts of toluene (still pseudo-first-order) at the same temperature (261 K) indicates there is no dependence on [toluene]; in fact, at very high [toluene], the rate is slightly depressed, probably because the dielectric constant of the medium has changed significantly under these conditions. Although ΔS^{\ddagger} is not large enough to support a fully dissociative mechanism, it is slightly positive; in combination with the lack of [toluene] dependence, a mechanism involving partial slippage of the outgoing η^6 arene to a lower hapticity mode before displacement by the more basic toluene (Figure 2) is consistent with our results.

Thermodynamic parameters for arene exchange in cationic d⁰ complexes of relevance to olefin polymerization have not been reported to date; indeed, previous examples do not undergo arene exchange readily.⁶ It has been previously noted that toluene has a dampening effect on olefin polymerization activity in lower coordinate, sterically open catalysts,18 and these results provide a

concrete explanation for this observation. Indeed, preliminary studies using mesitylene complex 1d as a catalyst show that there is significant polymerization activity when the experiment is conducted in bromobenzene whereas activity is negligible when carried out in more coordinating toluene. Thus, while ethylene is able to displace mesitylene, which has a barrier similar to that of the coordinating anion $[MeB(C_6F_5)_3]^-$, it cannot compete with toluene for the active site, and activity is nullified.

Acknowledgment. This work is dedicated to Prof. Hans H. Brintzinger for his outstanding contributions to organometallic chemistry. Financial support for this work came from the NSERC of Canada in the form of a Discovery Grant and an E. W. R. Steacie Fellowship to W.E.P. (2001-2003), and scholarship support to P.G.H. (PGS-A and PGS-B). P.G.H. also thanks the Alberta Heritage Foundation for a Steinhauer Award and the Sir Izaak Walton Killam Foundation for a Fellowship.

Supporting Information Available: Experimental details, tables of crystal data, atomic coordinates, bond lengths and angles, and anisotropic parameters for **1a** and **1c** (PDF and CIF). This material is available free of charge via the Internet at http://pubs.acs.org.

References

- (a) Guram, A. S.; Jordan, R. F. In *Comprehensive Organometallic Chemistry II*; Lappert, M. F., Ed.; Elsevier Scientific Ltd: Oxford, 1995; (1)Vol. 4, p 589. (b) Resconi, L.; Cavallo, L.; Fait, A.; Piemontesi, F. Chem. Rev. 2000, 100, 1253.
- (2) (a) Beck, S.; Lieber, S.; Schaper, F.; Geyer, A.; Brintzinger, H.-H. J. Am. (a) Deck, O. 2001, 123, 1483. (b) Schaper, F.; Geyer, A.; Brinzinger, H.-H. Organometallics 2002, 21, 473. (c) Chen, M.-C.; Marks, T. J. J. Am. Chem. Soc. 2001, 123, 11803. (d) Lanza, G.; Fragalà, I. L.; Marks, T. J. J. Am. Chem. Soc. 2000, 122, 12764. (e) Lanza, G.; Fragalà, I. L.; Marks, T. J. J. Am. Chem. Soc. 1998, 120, 8257.
- (3) Chan, M. S. W.; Vanka, K.; Pye, C. C.; Ziegler, T. Organometallics 1999, 18 4624
- (4) Lanza, G.; Fragalà, I. L.; Marks, T. J. Organometallics 2002, 21, 5594.
- (5) Landis, C. R, Rossaaen, K. A.; Sillars, D. R. J. Am. Chem. Soc. 2003, 125, 1710.
- (a) Lancaster, S. J.; Robinson, O. B.; Bochmann, M. Organometallics 1995, 14, 2456. (b) Gillis, D. J.; Quyoum, R.; Tudoret, M.-J.; Wang, Q.; Jeremic, D.; Roszak, A. W.; Baird, M. C. Organometallics 1996, 15, 3600.
- (7) Hayes, P. G.; Lee, L. W. M.; Knight, L. K.; Piers, W. E.; Parvez, M.; Elsegood, M. R. J.; Clegg, W.; MacDonald, R. Organometallics 2001, 20, 2533.
- (8) Hayes, P. G.; Piers, W. E.; McDonald, R. J. Am. Chem. Soc. 2002, 124, 2132
- (9) Chen, E. Y. X.; Marks, T. J. Chem. Rev. 2000, 100, 1391
- (10) Yang, X.; Stern, C. L.; Marks, T. J. J. Am. Chem. Soc. 1994, 116, 10015. Chien, J. C. W.; Rausch, M. D.; Tsai, W.-M. J. Am. Chem. Soc. 1991, (11)113, 8570.
- (12) Bouwkamp, M. W.; de Wolf, J.; del Hierro Morales, I.; Gercama, J.; Meetsma, A.; Troyanov, S. I.; Hessen, B.; Teuben, J. H. J. Am. Chem. Soc. 2002, 124, 12956 and references therein.
- (13) Lee, L. W. M.; Piers, W. E.; Elsegood, M. R. J.; Clegg, W.; Parvez, M. Organometallics 1999, 18, 2947.
- While arene exchange in d⁰ metals is rare, several studies involving dⁿ metals exist, see for leading references: Traylor, T. G.; Stewart, K. J. J. Am. Chem. Soc. 1986, 108, 6977
- (15) See Supporting Information for details.
- Brouwer, D. M.; Mackor, E. L.; MacLean, C. In *Carbonium Ions*; Olah, G. A.; Schleyer, P. v. R., Eds.; Wiley: New York, 1970; Vol. 2, p 837.
 Jia, L.; Yang, X.; Stern, C. L.; Marks, T. J. *Organometallics* 1997, 16,
- (18) Scollard, J. D.; McConville, D. H. J. Am. Chem. Soc. 1996, 118, 10008. JA034680S